

Reset password

Content

1.	Purpose	2
	Area of application	
	Definition of terms, abbreviations	
	Content of the additional process information	
	4.1 Reset password	
	Applicable documents	



1. Purpose

This document is an additional process information about password reset.

2. Area of application

This document is used for DRAEXLMAIER global.

3. Definition of terms, abbreviations

Term	Definition			
SLC	Supplier Lifecycle Management			
Abbreviations	All further relevant abbreviations you can find in the D-World abbreviations list			
	D-World -> Worldwide -> Service -> Abbreviations			

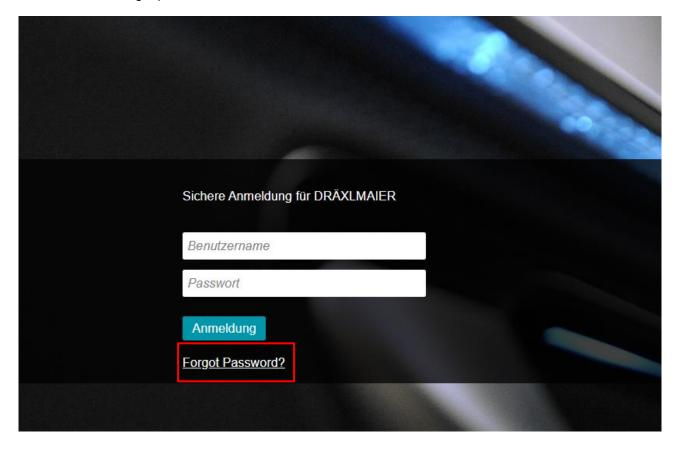
4. Content of the additional process information

In this chapter the password reset will be explained in detail.

4.1 Reset password

Go to: idp.draexImaier.com

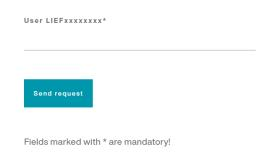
Please click on "Forgot password " button :





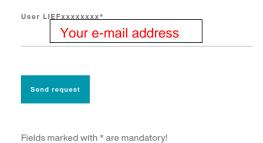
The following window will show up:

Reset your supplier portal password



Type your e-mail address:

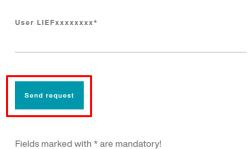
Reset your supplier portal password



Please click on "Send request" button:



Reset your supplier portal password



You will receive an e-mail with a link to reset your password.

Example for e-mail you will receive:

Dear SLC User.

click on this link to reset your password:

https://qual.draexlmaier.com:50443/nc/en/login/supplier/forgot-password/?tx_drxconnections_pi1%5Btoken%
5D=520579e104bcaa1a8f1399e6192914eed8ad15c6&tx_drxconnections_pi1%5Baction%5D=enterNewPassword&tx_drxconnections_pi1%5Bcontroller%5D=SupplierPasswordReset

The password will be changed for your user LIEFxxxxxxxx.

Please click on received link and the next window will show up:



DRÄXLM	IAIER	Language ✔ DRÁXLMAIER worldwide �					
COMPANY	PRODUCTS	COMPETENCES	CAREER	PRESS	Q		
Enter	your new	supplier po	ortal pa	ssword			
Please note that your password must contain at least 8 characters and fulfill 3 of the following 4 criteria:							
- lowercase let - numbers (0 -	ters (A - Z, no Ä, Ü, Ö, lers (a - z, no ä, ü, ö) 9) special characters: !						
Password*							
Password repe	tition*						
Fields marked	with * are mandatoryl			Set new password			

Type your new password and please press on "Set new password" button.

Please set up the new password by following the above information Your password has to content uppercase letters, lowercase letters numbers and a following special characters.

After a successful reset password you can log on with your LIEF number and new reset password.

Please notice that you have more than one LIEF number , your password will be reset for all your LIEF accounts.



5. Applicable documents

Name	Description
1_Training document for suppliers SUPPLIER REGISTRATION + USER REGISTRATION	
2_Training document for suppliers COMPLETE ADMIN-PROFIL incl. ROLES	
4_Training document for suppliers ADMINISTRATE USER ACCOUNTS	
5_Training document for suppliers ADMINISTRATE COMPANY DATA_BANK DATA_TAX DATA_ATTACHMENTS_SUPPLIER EVALUATIONS CERTIFICATES	
6_Answering Qualifications	